International Journal of Plant Developmental Biology ©2008 Global Science Books



Apricot Flower Bud Development: Main Biological, Physiological and Environmental Aspects Related to the Appearance of Anomalies

Raffaella Viti^{1*} • Susanna Bartolini² • Lucia Andreini²

¹ Dipartimento di Coltivazione e Difesa delle Specie Legnose "G. Scaramuzzi" (DCDSL), Università di Pisa, Via del Borghetto, 80 - 56124, Pisa, Italy ² Scuola Superiore Sant'Anna, Piazza Martiri della Libertà, 33 - 56127, Pisa, Italy

Corresponding author: * rviti@agr.unipi.it

ABSTRACT

Apricot (*Prunus armeniaca* L.) is a fruit species that, in certain cultivation area, shows several problems related to floral biology, appearance of flower bud anomalies, inconstant and extremely low yield. In this review, environmental, biological and physiological aspects affecting flower bud development are discussed and the complex phenomena of flower bud anomalies are analyzed. Three phases of the whole flower bud development periods are considered: 1) from flower bud initiation to beginning of dormancy; 2) from deep dormancy to bud swelling; 3) from beginning of flowering to petal drop. The early appearance of flower bud anomalies is related to the first growth period, involving flower bud induction, differentiation, organogenesis and beginning of dormancy, when several environmental and agronomical factors can heavily modify these processes. The second flower bud growth period is characterized by the dormancy phase followed by the resumption phase, when bud dormancy release occurs. Several types of anomalies have been observed when the buds are still dormant and also at the end of dormancy. During the third period, the development of the female and male gametophyte is completed and all organs are functional. At this time, the appearance of anomalies determines significant problems, such as morphological abnormalities of pistil, stamen, and a reduction of male and female fertility.

Keywords: adaptation, climate, flowering, hereditability, necrosis, phenological stage, Prunus armeniaca L.

CONTENTS

INTRODUCTION	
FLOWER BUD DEVELOPMENT	
From flower bud initiation to beginning of dormancy	
From deep dormancy to flower bud swelling	
From beginning of flowering to petal fall	30
PHYSIOLOGICAL AND GENETIC TRAITS AFFECTING THE APPEARANCE OF FLOWER BUD ANOMALIES	
CONCLUDING REMARKS AND PERSPECTIVES	
ACKNOWLEDGEMENTS	
REFERENCES	

INTRODUCTION

Apricot (Prunus armeniaca L.) is a stone fruit native of China that spread throughout Asia, Europe, North and South America, and Oceania. In European and Mediterranean countries production covers more than 75% of the world's supply. This fruit specie is characterized by a nonsurplus yield, by a wide range of possible valorisation and by a specific adaptation to particular environmental areas due to a notable richness of local genotypes (Audergon et al. 2006). However, apricot shows several problems related to its floral biology being particularly subjected to irregular and/or insufficient fruit bearing. The difficulty of adaptability of several apricot cultivars to environments different from that of origin is well known (Carraut 1968; Guerriero and Bartolini 1991; Bassi et al. 2006). The trouble of adaptability to specific environments and abiotic stress can particularly occur when cultivars originating from continental zones are introduced into coastal areas. As a result, an erratic and poor bloom occurs with an inconstant and extremely low yield not traced strictly to genetic traits. Several authors observed that the yield irregularities of several apricot genotypes were due to important levels of flower bud anomalies and abscission. In adversed years, some cultivars, such as 'Goldrich', 'Orange Red', 'Polonais', 'Stark Early Orange', 'Guillermo', can reach flower bud anomalies higher than 80% (Garcia *et al.* 1997; Guerriero *et al.* 2000; Martinez-Gomez *et al.* 2002).

During the whole flower bud development period, several and diversified anomalies may occur from deep dormancy to the time of blooming (Legave 1978, 1984). The influence of floral abortion on fruitfulness regularity has been demonstrated (Legave *et al.* 2006a, 2006b), but the knowledge about the mechanism and nature of anomalies are very scant. Studies conducted on anomalies determinism in apricot flower buds showed different kinds of anomalies in relation to the appearance time: early, intermediate, and late. The 'early anomalies', during the autumn season, seem to be caused by the summer drought/heat conditions that occur during flower bud differentiation; the 'intermediate anomalies', such as tissue necrosis of floral primordia, can appear in the winter as a consequence of




Fig. 1 Evolution of flower bud phenological stages in apricot: deep dormancy (stage A), pink sepal tips appearance (stage B), sepals clearly visible (stage C), achievement of bud swelling (stage D), petals clearly visible (stage E), anthesis (stage F), end of flowering (stage G) and petal fall (stage H). Adapted from Bartolini *et al.* (2004). Copyright permission kindly provided by Research Signpost Press, Kerala, India.

strong oscillations between minimal and maximal temperatures; the 'late anomalies', such as pistil abortion, occurring after the loss of dormancy, can be caused by late spring frost or by genetic factors (Viti and Monteleone 1991). The appearance of flower bud anomalies induces several bud drop waves at different time of the bud ontogenetic cycle. The bud drop can occur early, during the autumn-winter season, and/or late, at the reactivation of flower bud development, during the spring season. These events provide a poor yield efficiency leading to problems of economic importance.

The present paper addresses questions about biological, physiological, environmental, and genetic determinism on the appearance of flower bud anomalies, in relation to phenological development of flower buds, from the beginning of differentiation to blooming time.

FLOWER BUD DEVELOPMENT

In apricot, morphological flower bud development was first reported by Baggiolini (1952), later integrated by sub-phases within each phenological stage (Bartolini *et al.* 2004) as reported in **Fig. 1**. Dormant buds (stages A_0 , A_1 , A_2) are characterised by a conic shape, rounded at the base, with the brown bud scales strictly closed (A_0) or more enlarged (A_1 and A_2) at the beginning of bud swelling (stages B_1 and B_2) the pink sepal tips appear; at stages C_1 and C_2 sepals are clearly visible; at stages D_1 and D_2 the full bud swelling happens with the appearance of the white petal tips; at stages E_1 and E_2 petals are clearly visible; at stages F_1 and F_2 the full flowering occurs; at stages G and H petal fall begins with the end of flowering.

In the following paragraphs, flower bud development is analyzed taking into account three phases (Fig. 2): 1) from flower bud initiation to the beginning of dormancy (stage A_0); 2) from deep dormancy to bud swelling (stages A_{1-} D_2); 3) from the beginning of flowering to petal fall (stages E_1 -H).

From flower bud initiation to beginning of dormancy

During this first growth period, including the time of flower bud initiation, differentiation, organogenesis and entrance in endodormancy, several environmental and agronomical factors can heavily modify the regularity of these processes resulting in early appearance of flower bud anomalies.

Concerning flower initiation, three classical steps were considered according to Bernier (1981): induction, with production of a 'floral stimulus' in the leaves; translocation of the 'floral stimulus' towards the meristems; evocation followed by floral morphogenesis. The flower-bearing bud development is a process requiring the transformation of an undifferentiated meristematic apex into a structure carrying flowers (Fig. 3). During this process, a sequence of morphological and biochemical changes occurs such as cell division, increase in carbohydrate content, and activity of some respiratory enzymes. Moreover, protein and RNA synthesis are other examples of early biochemical changes (Marcelle 1984). In particular, an increase in RNA synthesis is considered to be one of the earliest indicators of 'floral evocation' (Bernier et al. 1981; Buban and Faust 1982) involving the transition from vegetative to reproductive phase (Wada et al. 2002). In this process, flowering genes are derepressed and alternatively genes responsible for vegetative patterns of morphogenesis are eliminated (Evans 1971).

In apricot, as well as in other deciduous fruit species, flower initiation begins during the growth season that pre-

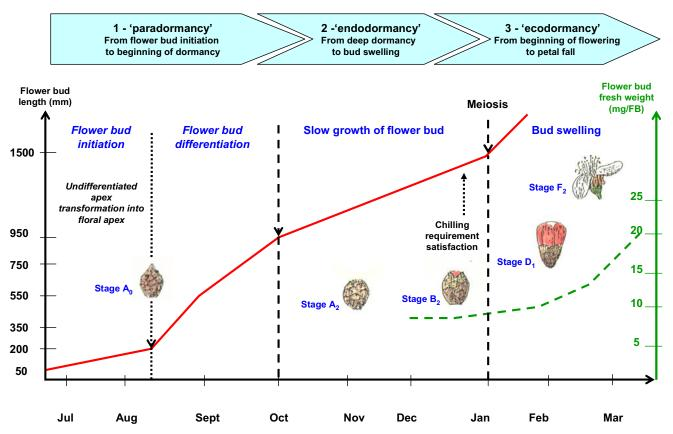


Fig. 2 Schematic representation of apricot flower bud growth during the annual cycle (by Legave 1975, modified). 1) Paradormancy: from flower bud initiation to beginning of dormancy; 2) Endodormancy: from deep dormancy to bud swelling; 3) Ecodormancy: from beginning of flowering to petal fall. Solid and dotted lines represent the flower bud length (μ m) and the flower bud fresh weight (mg/FB), respectively. Evolution of the main phenological stages of flower buds are illustrated.

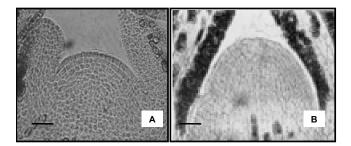


Fig. 3 Undifferentiated meristematic apex, rounded shape, during the '*in-duction*' phase (**A**, x 400; scale bar 50 μ m); differentiated meristematic apex, raised shape, after floral '*evocation*' phase (**B**, x 400; scale bar 50 μ m).

cedes anthesis (summer-autumn) up to the completion in the weeks immediately before bloom. The time and the length of flower differentiation are not easy to detect also within the same genotype, because this phase takes place gradually at different times in different parts of the canopy. During the vegetative period, various growth waves due to the rhythmic shoot elongation determine different types of buds from the base to the top of the annual long shoot (Costes *et al.* 1995). Generative buds and flowers on the first growth wave have the greatest degree of development, while the second and third growth waves determine the lowest degree of differentiation (Duric *et al.* 1999).

Several factors influence the evolution of the differentiation process, and the degree of flower bud differentiation which can vary from year to year. The environmental factors, such as temperature, solar radiation, and water availability, cultural practices, orchard management, identified as important triggers in floral initiation (Bridget *et al.* 2001), subsequently will be examined. The occurrence of high and frost temperatures can adversely affect the beginning and the evolution of flower bud differentiation and the bud quality. In peach (Prunus persica L., cultivar 'Lavinia') floral bud initiation can by severely affected by late spring frosts causing an advance in the beginning of the evocation process, as a physiological consequence of the subsequent fruit set drop (Andreini and Bartolini, in press). High summer temperatures were found to reflect in the time that the meristem became generative, affecting a later flower initiation in apple, with a decline of cluster quality (Zhu et al. 1997). In apricot, different periods of water stress affect the development of the flower buds: the differentiation time was delayed, the development was slowed, and the number of flower buds was lower (Brown 1960). Brown and Abi-Fadel (1953) found that the apricot flower buds from irrigated trees reached more advanced stages sooner than buds from non-irrigated plots. However, when water was again provided, development was hastened (Albuerquerque et al. 2003).

In apricot, certain cultural practices (i.e. time and type of pruning, training system, fertilization, irrigation, and chemical treatments) can influence subsequent flower bud formation and vegetative re-growth (Xiloyannis et al. 1999). In particular, different light levels available within the canopy throughout the growing season, and a lower interception of photosynthetically active radiation (PAR) such as that occurring at the base of a Y training system negatively affect the earliest floral morphogenesis phases (Nuzzo et al. 1999). These authors found that in shaded zones of the canopy (PAR = $1116-450 \ \mu \text{molm}^{-2}\text{s}^{-1}$) there were fewer spurs and fruiting shoots per unit of branch length with a decrease of 50% of differentiated floral buds with respect to exposed zones (PAR = $1600-1200 \text{ }\mu\text{molm}^{-2}\text{s}^{-1}$). The low PAR available could be responsible for the different nutritional status of flower buds on the shaded part of the canopy which showed the lowest soluble carbohydrates and starch levels at the time when crucial events of floral morphogenesis take place. Moreover, flowers in shaded zones of the canopy showed an anomalous gynoecium structure with an increased percentage of underdeveloped pistils and consequently, no ability to set fruit. However, Ruiz et al. (2005), shading all or parts of the trees during the dormant season, found a reduction of flower bud abscission; these authors hypothized that this result could be due to a decreased level of gibberellin resulting from a reduction of temperature in the shaded trees. Concerning the different times of summer pruning, it has been observed that later cuts were correlated with a late flower bud differentiation inducing a delay of the flowering (Burtoiou et al. 2006). Damage to the canopy in autumn or early defoliation had an important influence on flower bud differentiation with a subsequent appearance of floral anomalies and high percentages of abscised buds (Martinez-Gomez et al. 2002). Exogenous applications of gibberellic acid (GA₁, GA₄ and GA₃), used to improve the fruit thinning, seem to reduce the number of potential floral buds, inhibiting the transition of meristematic apices from the vegetative to floral stage, when applied before floral differentiation (Oliveira and Browning 1993; Southwick and Yeager 1995). On the other hand, GA treatments at the concentration of 500 ppm did not induce any difficulties in the differentiation process when the chemical was sprayed at a more advanced stage of bud differentiation (Clanet and Borsani 1972). However, a relationship between gibberellin treatments (GA₃ from 100 to 500 ppm) and the frequent appearance of floral anomalies, such as double and triple pistils, were observed in peach, cultivars 'Crimson Gold' (Garcia-Pallas et al. 2001) and 'Pen-Too' (Reinoso et al. 2002). Recently, on nectarine cv. 'Lavinia' more than 30% of malformed pistils (double and triple) were observed when treated with 80 ppm of GA₃ (Andreini and Bartolini, in press).

The pattern of apricot floral organogenesis after initiation is typical of other Prunoideae. The first floral organs to appear are sepals and petals followed by the pistil and stamen (Legave 1975); the most internal whorls of the pistil derive from the gradual evolution of the receptacle (Monet and Bastard 1968; Legave 1975). This process requires around two months and is normally completed before leaf fall but not all buds reach the stage of the appearance of the pistil (Legave 1975). Under Mediterranean climatic conditions, flower buds develop more slowly during the coldest period of late autumn, with growth of the pistil, formation and development of the ovule, increasing size of anthers, and differentiation of sporogenous tissues (Legave 1975; Viti and Scalabrelli 1988).

Under different environmental conditions, an earliest appearance of floral anomalies and necrosis has been frequently observed in apricot, in correspondence of the final stage of flower bud differentiation. This problem is not

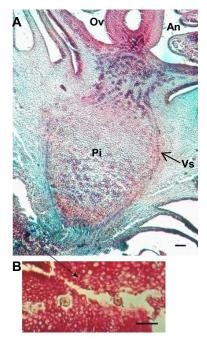


Fig. 4 (A) Median longitudinal section (x 100; scale bar: 200 μ m) of a flower bud showing at the pulvinar zone (arrow) the presence of an abscission layer (B) with calcium-oxalate crystals (x 400; scale bar 50 μ m). Ov = ovary; An = anthers; Pi = pith; Vs = vascular strands. limited to coastal areas but it has also been reported in Hungary, where the anomalies were evident as early as September-October (Buban *et al.* 1982). In apricot cultivars with serious problems of productivity, such as cv. 'Stark Early Orange', the presence of an early abscission region has been detected and localized at the pulvinar zone, from the end of flower bud differentiation onwards (Bartolini and Viti 1999b). This zone is characterized by intercellular spaces filled with calcium-oxalate crystals (**Fig. 4**). This condition could be the main cause of the high rate of anomalous flower buds which drop just before blooming, with a consequence decrease in yield.

From deep dormancy to flower bud swelling

The second flower bud growth period is characterized by the dormancy phase, a complex phenomenon due to an interaction between genotype and environment. Actually, the most adopted dormancy terminology was proposed by Lang et al. (1987) which identified dormancy phases (Fig. 2) as: *paradormancy* (when growth is regulated by endogenous plant factors outside the bud); endodormancy (when growth is regulated by physiological factors inside the bud) and ecodormancy (when growth is regulated by external environmental factors). Bud dormancy starts with the perception by the plant of rest-signals under the influence of short and cool days; this natural process allows the tree to survive unfavourable winter conditions and finishes after an accumulation of chilling temperatures. To overcome bud dormancy, each apricot cultivar needs a number of hours ranging from 1 to 8°C and the resumption of bud growth occurs after a specific chilling accumulation defined as chilling requirement (CR). Actually, the most used model to calculate the chilling accumulation is the 'Chill Unit' (CU) according to Richardson et al. (1974). When the chilling requirement is satisfied, flower buds become sensitive to warm temperatures ($\geq 12^{\circ}$ C) with the resumption of their active growth. This model has been applied on several apricot cultivars of Italian and foreign germplasm to determine their CR, under the environmental conditions of central Italy (lat. 43°02' N, long. 10°36'E). Results have been able to classify the cultivars into 3 types in relation to their chilling requirement (Guerriero et al. 2006a; Viti et al. 2006): type A = low CR, <950 CU (i.e. 'Alessandrino', 'Baracca', 'D'Alessandria', 'Goldrich', 'Ninfa', 'San Castrese', 'Sar-ritzu I°'); - type B = medium CR, 950 - 1200 CU (i.e. 'Aurora', 'Amabile Vecchioni', 'Bebeco', 'Boccuccia Spinosa', 'Canino', 'Ceccona', 'Fracasso', 'Monaco Bello', 'Moni-qui', 'Pelese di Giovanniello', 'Portici 6', 'Precoce d'I-mola', 'Nonno', 'San Nicola Grosso', 'Sungold', 'Vitillo'); type C = high CR, > 1200 CU (i.e. 'Bergeron', 'Boccuccia Liscia', 'Polonais', 'Rapareddu' 'Sant'Ambrogio', 'San Francesco', 'Orange Red'). A satisfied CR determines the success of production in apricot and information about the flower bud chilling and heat requirements would allow the yield behaviour of a given cultivar to be accurately predicted. To find the chilling and heat requirement of cultivars, several experimental approaches (biological, biochemical and histological) were used. In the last few years, several procedures have been proposed to define an appropriate protocol to determine the chilling requirement of a specific genotype. Considering the biological methods, the most simple method is to record the increase in fresh weight of flower buds during the dormant season, after forcing of branches in a growth room at constant temperature of 23°C for 7 days (Bailey et al. 1978; Garcia et al. 1997; Andres and Duran 1999; Guerriero et al. 2000). The chilling requirement is assumed to be fulfilled when an increase of 30% of flower bud fresh weight is recorded (Viti et al. 2003). More recently, other methods have been proposed to early detect physiological changes within a flower bud, just before morphological signs of growth reactivation. Investigations have been carried out on the role of free radicals and on their removal (Wang et al. 1991; Siller-Cepeda et al. 1992). The activity of oxygen-scavenging enzymes (cata-

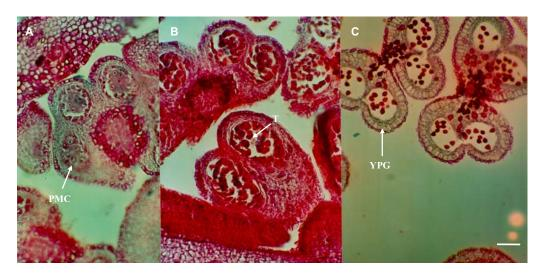


Fig. 5 Main microsporogenesis phases (x 400; scale bar 50 μ m). (A) Pollen mother cells (PMC), (B) tetrads (T), (C) young pollen grains (YPG).

lase, ascorbate peroxidase, and guaiacol peroxidase) and oxidised and reduced glutathione content have been studied in relation to the different chilling requirement of apricot cultivars (Zanol *et al.* 2004; Bartolini *et al.* 2006). The most significant relationship with the break of dormancy was found in the increase of reduced glutathione from deep to the end of endo-dormancy (Bartolini *et al.* 2004).

Furthermore, studies on intracellular pH (ipH) have been made to understand the relationships between the bud and its underlying tissues. The ipH is assumed to reflect the 'sink strength' gradients that may determine the nutrient fluxes, the metabolic activity in the bud-underlying tissues complex, and consequently the dormant state of buds (Petel *et al.* 1992; Bonhomme *et al.* 1999). In apricot, when flower buds were still in deep dormancy it was recorded an increase of ipH in tissues of flower primordium just before the first biological sign of growth reactivation (Zanol and Bartolini 2003).

As regards histological approaches, the xylem differentiation process (transition from procambium to xylem cells) within flower bud has been studied in several apricot cultivars. Even when no morphological evolution (bud growth) was noticed, a gradual xylem vessel development occurred during winter and other variant climatic conditions seem involved in this process (Bartolini and Giorgelli 1994). A recent study on the relationship between dormancy overcoming, xylogenesis and microsporogenesis, showed that while in cultivar with a low chilling requirement all these events matched, in cultivars with a medium and high chilling requirement an asynchrony was observed (Bartolini *et al.* 2006), leading to an inconstant fruit production.

All these studies demonstrated that, dormant flower buds continuously grow but without any visible development; indeed, during the apparent rest period of deep dormancy, processes of micro- and macrosporogenesis take place. As regards microsporogenesis, the following phases have been identified (Fig. 5) in relation to flower bud development (Nyujto and Banai 1975; Viti and Scalabrelli 1988; Viti and Monteleone 1991): a) Sporigen Cells Differentiation (sticked cells), during the paradormancy period; b) Pollen Mother Cells (diploid microsporocytes differentiated from sporogenous cells that become spherical and separated) and c) Tetrads appearance (four haploid microspores produced by meiosis of the pollen mother cells and surrounded by a callose wall), during the endodormancy period; d) Young Pollen Grains (isolated microspores produced when the callose wall disappears) at the overcoming of endodormancy e) Mature Pollen Grains (full development of the wall constituted of two layers, exine and intine) after the resumption of growth. The tetrad stage has been considered as a signal marking the end of endodormancy (Bordeianu et al. 1962; Szabò et al. 2002). Nevertheless, other studies have shown that tetrads occur at a later stage of morphological bud growth and are not closely linked to chilling accumulation, since the process of meiosis also takes place in buds exposed to high temperature (Martinez et al. 1982;

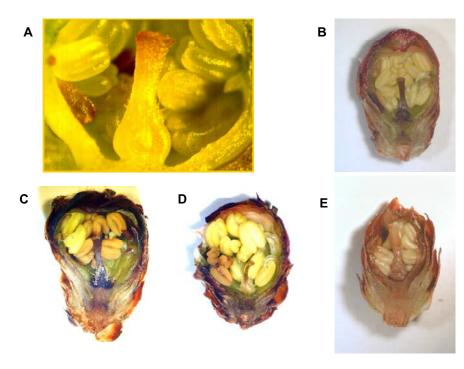


Fig. 6 Different types of flower bud anomalies observed under stereomicroscope. (A) browning of stigma; (B) browning of pistil; (C) necrotic pistil; (D) underdeveloped and necrotic pistil and browning anthers; (E) browning tissues due to a spring frost. Felker et al. 1983; Viti and Scalabrelli 1988).

During the winter period, an unsatisfactory chilling requirement, as a consequence of a short or warm rest season (Garcia 1997), can determine an incomplete resumption of flower bud dormancy with scantly blooming resulting in a high flower bud drop (Viti and Monteleone 1995; Erez 2000). In Mediterranean growing areas, from endodormancy to bloom, apricot is characterized by high flower bud drop. These buds show, as a first step, the browning of primordia followed by tissue necrosis of pistils and stamens (Legave 1978, 1984). All floral anomalies (Fig. 6), e.g. pistil abortion and/or necrosis of flower buds, that may occur during bud and flower development, are currently and too easy attributed to unfulfilled chilling requirement. Therefore, floral anomalies or necrosis would be unrelated to the fulfilment of chilling requirement and can be mainly attributed to a post-dormancy effect (Viti and Monteleone 1993; Legave 2002).

A specific climatic determinism of floral necrosis has been proposed, involving mainly temperature and photoperiod; in particular, high minimum temperatures (>10°C for several consecutive days) during dormancy affect the appearance of pistil necrosis alone or associated with stamens necrosis (Legave *et al.* 2004), although a correlation between the flower anomalies and the satisfaction of chilling requirement has not been clearly demonstrated (Guerriero and Bartolini 1991; Viti and Monteleone 1991; Legave 2002, 2006b). Moreover, studies on floral anomalies, recently carried out under French and Italian climatic conditions using a standard methodology, demonstrated that floral necrosis and flowering time are two independent characters (Legave *et al.* 2006a).

When flower buds overcome dormancy (end of winterbeginning of spring) a rapid increase in weight and the complete development of floral verticils is observed with the transition from phenological stage B (visual beginning of bud swelling) to stage D (appearance of the white petal tip) (Figs. 1, 2). In this period elongation of the pistil and stamen filaments occurs, pollen grains mature and the complete development of the gynoecium occurs only a few days before blossoming (Luna et al. 1990). At the same time, a large number of flower bud anomalies appeared and it is possible to observe browning or necrosis of the whole pistil or localized on the ovary, style, and stigma (Fig. 6A-**D**). This damage is irreversible and the buds drop just before or after blooming. These anomalies can be a consequence of adverse climatic factors like late frosts. Several authors have pointed out how the frost resistance in deciduous tree buds is higher during winter and decreases considerably than in early spring. At this time tissues of floral primordium can be affected by intracellular ice crystals causing severe damages to flower buds (Lasheen et al. 1970; Burke et al. 1976; Quamme 1978; Proebsting and Andrews 1982). Apricot flower buds are particularly sensitive to early spring frost injuries because of their greater cell hydration that occurs at the breaking of dormancy (Szalay et al. 1999). At this time, the xylem vessel continuity between bud axis and ovary is established and ice can propagate into flower tissues (Bartolini and Giorgelli 1994; Bartolini et al. 2006). After spring frosts, cellular damage is usually due to extra-cellular ice crystals that destroy the cell wall integrity; the killed apricot flower buds show specific internal symptoms (Fig. 6E) such as browning and necrosis of tissues affecting ovary, pistil, stamens or the whole bud (Viti and Monteleone 1993; Rodrigo 2000).

In apricot, several studies have been carried out in order to screen for specific frost hardiness and the results showed a different degree of frost tolerance in relation to genotype and phenological stage of flower buds (Bartolini and Viti 1999a; Bartolini *et al.* 2006). After the break of endodormancy, some genotypes, such as cultivars 'Haggith', 'San Castrese', 'Boccuccia Spinosa' and several new Italian selections showed a high tolerance to freeze damage at the critical temperature of -8°C tested under artificial conditions (Guerriero *et al.* 2006b). Some early blooming cultivars, although heavily damaged by spring frost in full bloom, recorded higher yield because high flower buds set (Bassi *et al.* 1995). Thus, finding high bloom setting genotypes could be seen as a possible way to select for frost avoidance and tolerance.

From beginning of flowering to petal fall

During this period, the complete development of female and male gametophytes takes place and all organs became functional within a few days in relationship to the occurrence of effective warm temperatures. The flower buds (**Fig. 1**) showed the transition from phenological stage E (petal appearance) to stage H (petal fall). At this time, the appearance of anomalies causes significant problems due to morphological abnormalities of pistil and stamen so as a reduction of male and female fertility.

During fruit set, process that follows fertilization, most apricot cultivars require specific edaphoclimatic conditions (Williams 1970; Burgos et al. 1991). In particular, cold and warm temperatures can influence pollen viability, stigma receptivity, pollen tube elongation, embryo sac growth, and ovule longevity with a reduction of fruit set (Eaton and Jamont 1964; Lichou et al. 1995; Alburquerque et al. 2004a). During the pre-flowering phase, at phenological stages D and E, warm temperatures (>25°C for several days) can determine deleterious effects inducing an early flowering and the appearance of imperfect flowers (Guerriero et al. 1985; Egea and Burgos 1998). Double pistils with a short style (Fig. 7) have been observed and described as a variable trait in different apricot cultivars (Viti and Monteleone 1991; Guerriero and Bartolini 1995; Rodrigo and Herrero 2002). The stigmatic surface can be also affected by warm temperatures injuring the integrity of papillae with a fast collapse and the loss of turgidity (Fig. 8). This occurrence determines a strong reduction of pollen adhesion on the stigmatic surface (Viti et al. 1999). Burgos et al. (1991), on several apricot cultivars ('Moniqui Fino', 'Pepito del Cura', 'Velazquez Fino') under Spanish conditions, observed a decrease of the stigmatic receptivity when temperatures were higher than 25°C. High temperatures can also negatively affect pollen germination, pollen tube growth along the style and the vitality of ovule (Viti and Monteleone 1991; Egea and Burgos 1992; Fig. 9). In apricot, it has been found that, to reach high percentages of pollen germination and pollen tube growth along the style, the optimal temperature ranges from 10 to 20°C (Vachun 1981; Egea et al. 1992). At blooming time, a lack of synchronism between ovule receptivity and pollen tube elongation has been frequently observed in some Spanish apricot cultivars (Alburquerque et al. 2000). This event heavy reduced the effective pollination period hindering the subsequent fertilization (Burgos and Egea 1993; Egea and Burgos 1998; Alburquerque et al. 2000).



Fig. 7 Morphological flower anomaly. Double pistils with short style (x 10; scale bar 500 µm).




Fig. 9 *In vivo* pollen germination along the style (A) and ovule degeneration (B) under fluorescent light. A: x 200; scale bar 25 μ m; B: x 400; scale bar 50 μ m.

A recent study showed that ovule development, flower production, and flower quality seem to be more influenced by the genotype than year-to-year weather variability (Alburquerque *et al.* 2004b). However, Egea and Burgos (1994) found high variations among the years rather than the cultivars.

PHYSIOLOGICAL AND GENETIC TRAITS AFFECTING THE APPEARANCE OF FLOWER BUD ANOMALIES

During the whole period of flower bud development, the appearance of anomalies can be also related to physiological and genetic factors. Tissue necrosis could be a consequence of strong diversion of sugars by adjacent tissues that would result in the depletion in floral primordia of storage carbohydrates. Carbohydrates concentration and composition in buds change from endodormancy to postdormancy (Moing et al. 1994). During dormancy, buds hydrolysed the starch reserves and increased their freezing protection by sucrose synthesis. At dormancy release, buds exhibited important sink strength and were able to accumulate carbon reserves (sorbitol, stachyose+raffinose and starch) which were used for growth metabolism, inducing budburst (Marquat et al. 1999). For this process, the availability of carbohydrates in and around the bud meristematic apex could play a determinant role (Bonhomme et al. 2005). Selli et al. (1985) and Vasudevan

et al. (1998) showed that carbohydrate concentrations were significantly lower in injured floral buds than in healthy floral buds in peach and grape, respectively. In apricot, it has been found that the mobilization of pre-stored starch reserves within the pistil had a positive role during pollination and fertilization processes enhancing the pollen tube growth in the style and the ovule vitality (Rodrigo *et al.* 2000).

Another relevant source of floral anomalies could be related to the habitus of a genotype that affects fruit production. In apricot, the different positions of flower buds on the tree canopy and the type of shoots influence floral abnormalities and flower bud abortion (Viti et al. 2003; Legave et al. 2006b). Apricot genotypes are characterized by different types of shoots (Guerriero 2003): -fruiting shoots (one-yearold shoots, more than 40 cm long), -brindles (one-year-old fruiting shoots of weak vigour, 10-25 cm long) and -spurs (very short fruiting shoots, 1-3 cm long). A different level of anomalies and bud drop between spurs and fruiting shoots has been observed: flower buds on spurs showed the lowest percentage of anomalies due to a better physiological preparation leading to a lesser degree of competition between buds than long shoots (Guerriero and Bartolini 1991). The position of the flower bud on the shoot heavily influences the appearance of anomalies. It has been observed that buds of the medium-apical portion of fruiting shoots west orientated and at the top of the canopy, were bigger and had a low percentage of anomalies, which were relevant in the medium-basal portion (Viti et al 2003). At the base of the fruiting shoot, the flower buds were small and often presented irregular growth (Guerriero et al. 1985). The percentages of flower bud drop from long shoots were higher (60-75%) than in short shoots (about 20%), with many malformed flower buds (Legave et al. 1982) and frequent poor quality of the fruits (Alburquerque et al. 2003).

Studies about the genetic determinism of apricot floral anomalies are actually very few. Recently, the inheritance of floral anomalies has been studied in several cultivars and in progenies derived from controlled crosses (Legave et al. 2004). Particular attention was given to progenies issued from 'Stark Early Orange' (SEO), a cultivar very susceptible to flower bud anomalies and mainly introduced in breeding programs for its resistance to Sharka (Plum pox virus, PPV). The distribution of floral anomalies within seedlings showed a similar trend in regions with different climatic conditions. The high susceptibility of SEO was transmitted to a large part of the progeny, although the distribution of the floral abortion changed according to the year from 40 to 80%, showing also a strong climatic effect. These results, obtained by observations on the agronomical behaviour of progenies, could be able to hypothesize that floral anomalies may be a character under genetic control with quantitative inheritance (Legave et al. 2006a). The authors suggest a genetic determinism of this trait that might involve several loci; however, this aspect will be still explored by specific genomic studies.

CONCLUDING REMARKS AND PERSPECTIVES

This review examines the recent advances about the source of flower bud anomalies in apricot. Several important cultivars of different geographical origins are heavily affected by flower anomalies which are one of the main causes responsible of inconstant yields. The emerging picture points to a complex set of factors involved in the appearance of anomalous buds that can be revealed at anytime of the bud's ontogenetic cycle, in correspondence of different phases of flower bud growth. Physiological, biological, environmental and agronomical factors affect the survival of a flower bud from the beginning of differentiation to the blooming time.

It is well known the significant role of the environmental conditions that, interacting with signals inner the tree such as metabolic compounds and phytohormons, can act as regulatory factor which determines the appearance of anomalous flower buds. Such factors can lead to browning and necrosis of tissues. Recent studies have provided new insight into key developmental processes occurring in the period between winter and spring. The primary focus and challenge for Mediterranean countries are around the bud dormancy release phase. As consequence, studies have focused on temperature as the main climatic factor. It has been demonstrated that an unsatisfied chilling requirement, under climatic conditions characterized by temperate autumn-winter seasons, can determine cell degenerations inside the flower bud leading to the appearance of anomalies. Moreover, several studies indicate that an asynchronisms between biological (i.e. endodormancy release, microsporogenesis evolution), anatomical (i.e. xylem vessel differentiation) and biochemical (i.e. changes in metabolic compounds and enzymes) events could represent further causes determining inconstant rate of blooming. Cold or hot temperatures occurring during the final phase of the flower bud development (end of dormancy, pre-flowering stage) may have negative effects on the male and female fertility or damage the flower buds with a lack of swelling.

Despite the overall progress obtained, the period after harvest, during the flower bud induction and differentiation, that represents the potential production of the next year, lacks rigours scientific analysis. In particular, little information is available regarding the relationship between physiological disorders and appearance of earliest anomalies. In addition, the genetic involvement on this adverse event requires further study. This aspect has remained largely unexplored in apricot and the biological evidences achieved have to be corroborated by specific molecular investigation on genes involved in cell degenerative processes of flower bud tissues.

By understanding this intriguingly complex pathway, we can effectively attempt to know the symptoms that could be able to predict the appearance of anomalous buds. This could have great economic importance by improving apricot yield as researchers and growers take into account the current effort to adopt more rustic cultivars. This area holds much promise for future research providing new knowledge of fundamental scientific interest.

ACKNOWLEDGEMENTS

The authors gratefully acknowledge Dr. Lawrence S. Micheletti, University of Texas, for proofreading the English manuscript.

REFERENCES

- Andreini L, Bartolini S (in press) Morphological changes in bud meristems and influences of gibberellin treatment on floral differentiation in *Prunus* persica [L.] Batsch. Journal of Applied Horticulture
- Andres MV, Duran JM (1999) Cold and heat requirement of the apricot tree. Journal of Horticultural Science and Biotechnology 74, 757-761
- Alburquerque N, Burgos L, Egea J (2000) Consequences to fertilization of the development stage of apricot ovules at anthesis. *Journal of Horticultural Science and Biotechnology* 75, 662-666

Alburquerque N, Burgos L, Egea J (2003) Apricot flower bud development

and abscission related to chilling, irrigation and type of shoots. Scientia Horticulturae 98, 265-276

- Alburquerque N, Burgos L, Sedgley M, Egea J (2004a) Contributing to the knowledge of the fertilisation process in four apricot cultivars. *Scientia Horticulturae* 102, 387-396
- Alburquerque N, Burgos L, Egea J (2004b) Influence of flower bud density, flower bud drop and fruit set on apricot productivity. *Scientia Horticulturae* 102, 397-406
- Audergon JM, Giard A, Lambert P, Blanc A, Gilles F, Signoret V, Richard JC, Legave JM, Dicenta F, Guerriero R (2006) Optimisation of apricot breeding by a joint conventional and molecular approach applied to the main agronomic traits. ABRIGEN Project. Acta Horticulturae 701, 317-320
- Baggiolini M (1952) Stades repères de l'abricotier. *Revue Romande Agriculture Viticulture et Arboriculture* 8, 28-29
- Bailey CH, Cowgill W, Hough LF (1978) Estimate of chilling requirements of apricot selections. Acta Horticolturae 85, 184-189
- Bartolini S, Giorgelli F (1994) Observations on development of vascular connections in two apricot cultivars. *Advance in Horticultural Science* **8**, 97-100
- Bartolini S, Viti R (1999a) Osservazioni sulla tolleranza al freddo delle gemme a fiore in due cultivar di albicocco. *Italus Hortus* 6, 51-52
- Bartolini S, Viti R (1999b) Histological studies on flower buds of cultivars "Stark Early Orange". Acta Horticulturae 488, 335-339
- Bartolini S, Viti R, Zanol G (2004) The involvement of glutathione in flower bud dormancy overcoming in apricot (*Prunus armeniaca L.*). Recent Research Developments in Agronomy and Horticulture, Research Signpost Press, Kerala, India, 1, pp 11-28
- Bartolini S, Viti R, Guerriero R (2006) Xylem differentiation and microsporogenesis during dormancy of apricot flower bud. *European Journal of Horticultural Science* 71, 84-90
- Bartolini S, Zanol G, Viti R (2006) The cold hardiness of flower buds in two apricot cultivars. Acta Horticulturae 701, 141-145
- Bassi D, Andalò G, Bartolozzi F (1995) Tolerance of apricot to winter temperature fluctuation and spring frost in Northern Italy. Acta Horticulturae 384, 315-321
- Bassi D, Bartolini S, Viti R (2006) Recent advances on environmental and physiological challenges in apricot growing. Acta Horticulturae 717, 23-31
- Bernier G, Kinet JM, Sachs RM (1981) The Physiology of Flowering (Vol II) Transition to Reproductive Growth, CRC Press, Boca Raton, FL, USA, 383 pp
- Bonhomme M, Rageau R, Richard JP, Erez A, Gendraud M (1999) Influence of three contrasted climatic conditions on endodormant vegetative and floral peach buds: analyses of their intrinsic growth capacity and their potential sing strength compared with adjacent tissues. – *Scientia Horticulturae* **80**, 157-171
- Bonhomme M, Rageau R, Lacointe A, Gendraud M (2005) Influences of cold deprivation during dormancy on carbohydrate contents of vegetative and floral primordia and nearby structures of peach buds (*Prunus persica L.* Batch). *Scientia Horticulturae* 105, 223-240
- Bordeianu T, Tarnavschi I, Radu IF, Bumbac E, Botez M, Marin A (1962) Etude concernant le repos d'hiver et le seuil biologique chez les bourgeons floraux d'abricotier. XVIth International Congress of Horticulture, pp 238-239
- Bridget ML, Joseph HC, Duncan AD, Viveros M, Polito VS (2001) Almond flower development: floral initiation and organogenesis. *Journal of the American Society for Horticultural Science* 126, 689-696
- Brown DS (1960) The relation of temperature to the growth of apricot flower bud. Journal of the American Society for Horticultural Science 75, 138-147
- Brown DS, Abi-Fadel JF (1953) The stage of development of apricot flower buds in relation to their chilling requirement. *Proceedings of the American Society for Horticultural Science* 61, 110-118
- Buban T, Faust M (1982) Flower bud induction in apple trees. Internal control and differentiation. *Horticultural Review* 4, 174-203
- Buban T, Klement Z, Bodnar G, Turi I (1982) Damage of unknown origin in flower primordia of apricot trees. *Horticultural Science* 47, 212-217
- Burke MJ, Gusta LV, Quamme HA, Weiser CJ, Li PH (1976) Freezing and injury in plants. Annual Review of Plant Physiology 27, 507-528
- Burgos L, Egea J, Dicenta F (1991) Effective pollination period in apricot (Prunus armeniaca L.) varieties. Annals of Applied Biology 119, 533-539
- Burgos L, Egea J (1993) Apricot embryo-sac development in relation to fruit set. Journal of Horticultural Science 68, 203-208
- Burtoiu MC, Topor E, Indreias A, Bercu R (2006) The influence of apricot summer pruning on metabolism in dormant period. Acta Horticulturae 701, 687-690
- Carraut A (1968) Contribution à l'étude de la levée de dormance des bourgeons à fleur de l'abricotier. Acta Horticulturae 11, 479-484
- Clanet H, Borsani O (1972) Contribution a l'étude de l'action de l'acide gibbérellique sur la croissance des rameaux et l'évolution des bourgeons a fleur du pecher, conséquences pratiques. Annales Amelioration des Plantes 22, 61-79
- Costes E, Guedon Y, Jay M, Audubert A, Lichou J (1995) Modelling of apricot flower and fruit distribution in relation to shoot organization and tree architecture. Acta Horticulturae 384, 291-295
- Duric G, Micic N, Cerovic R, Plazinic R (1999) Degree of differentiation of

generative buds as a factor of bearing in apricot. Acta Horticulturae 488, 351-355

- Eaton GW, Jamont AM (1964) Embryo sac development in the apricot, *Prunus armeniaca* L. cv. 'Constant'. *Journal of the American Society for Horticultural Science* 86, 95-101
- Egea J, Burgos L (1992) Effective pollination period as related to stigma receptivity in apricot. *Scientia Horticulturae* **52**, 77-83
- Egea J, Burgos L, Zoroa N, Egea L (1992) Influence of temperature on the in vitro germination of pollen of apricot (Prunus armeniaca L.). Journal of Horticultural Science 67, 247-250
- Egea J, Burgos L (1994) Year-to-year variation in the developmental stage of the embryo sac at anthesis in flowers of apricot (*Prunus armeniaca* L.). *Journal of Horticultural Science* **69**, 315-318
- Egea J, Burgos L (1995) Supernumerary ovules in flowers of apricot. Acta Horticulturae 384, 373-377
- Egea J, Burgos L (1998) Fructification problems in continental apricot cultivars growing under Mediterranean climate. Ovule development at anthesis in two climatic areas. *Journal of Horticultural Science and Biotechnology* 73, 107-110
- Erez A (2000) Bud dormancy: phenomenon, problems and solutions in the tropics and subtropics. In: Erez A (Ed) *Temperature Fruit Crops in Warm Climates*, Kluwer Academic Publishers, The Netherlands, pp 17-48
- Evans LT (1971) Flower induction and the florigen concept. Annual Review of Plant Physiology 22, 365-394
- Felker FC, Robitaille E, Hess ED (1983) Morphological and ultrastructural development and starch accumulation during chilling of sour cherry flower buds. *American Journal of Botany* **70**, 376-386
- Garcia EG, Guerriero R, Monteleone P (1997) Apricot bud chilling and heat requirements in two different climatic areas: Murcia and the Tuscan Maremma. *Acta Horticulturae* **488**, 289-294
- **Garcia-Pallas I, Val J, Blanco A** (2001) The inhibition of flower bud differentiation in "Crimson Gold" nectarine with GA₃ as an alternative to hand thinning. *Scientia Horticulturae* **90**, 265-278
- Guerriero R, Viti R, Bartolini S (1985) Winter changes in the appearance of flower bud anomalies in an Italian late blooming variety. *Acta Horticulturae* 192, 49-56
- Guerriero R, Bartolini S (1991) Main factors influencing cropping behaviour of some apricot cultivars in coastal areas. *Acta Horticulturae* 293, 229-243
- Guerriero R, Bartolini S (1995) Flower biology in apricot: main aspects and problems. Acta Horticulturae 384, 261-272
- Guerriero R, Cartelloni V, Monteleone P, Viti R, Balbi N (2000) Valutazione della capacità di adattamento e di fruttificazione di nuove cultivars di albicocco alle condizioni climatiche del litorale tirrenico. In: ETS (Ed) L'Attività Scientifica delle Università di Pisa e Corte, Interreg II Toscana-Corsica, pp 125-134
- Guerriero R, Viti R, Monteleone P (2000) Metodi per la valutazione del fabbisogno termico delle gemme a fiore di nuove varietà di albicocco. Acts Congres "Environment et Identité en Méditerranée", Corte, France, pp 205-210
- Guerriero R (2003) Apricot. In: Bassi D (Ed) Growth Habits in Stone-fruits Trees, Milan University, Italy, pp 27-49
- Guerriero R, Monteleone P, Viti R (2006a) Evaluation of end of dormancy in several apricot cultivars according to different methodological approaches. *Acta Horticulturae* 701, 99-103
- Guerriero R, Viti R, Bartolini S, Iacona C (2006b) Parents for spring frost tolerance in apricot. Acta Horticulturae 717, 153-156
- Lang GA, Early JD, Martin GC, Darnell RL (1987) Endo-, para-, and ecodormancy: physiological terminology and classification for dormancy research. *HortScience* 22, 371-377
- Lasheen AM, Chaplin CE, Harmon RN (1970) Biochemical comparison of fruit buds in five peach cultivars of varying degree of cold hardiness. *Journal of the American Society for Horticultural Science* **95**, 177-181
- Legave JM (1975) La différentiation du burgeon à fleur et le repos invernal chez l'abricotier. Pomologie Française 17, 150-168
- Legave JM (1978) Essai d'interprétation de nécroses florales avant la floraison chez l'abricotier en relation avec une étude des besoins en froid des bourgeons pour la levée de dormance. Annales de l'Amelioration des Plantes 28, 593-607
- Legave JM, Garcia G, Marco F (1982) Some descriptive aspects of drops process of flower buds, or young flowers observed on apricot tree in south of France. *Acta Horticulturae* **121**, 75-83
- Legave JM, Garcia G, Marco F (1984) Interférence des conditions de température et des besoins variétaux en froid et en chaleur sur la détermination de la fin de dormance puis de la floraison des diverses variétés d'abricotier dans l'aire de culture française. *Fruits* **39**, 399-410
- Legave JM (2002) Fertility and regular production. Final report ERBIC18CT 980310, Bruxelles, Luxemburg, pp 17-23
- Legave JM, Audergon JM, Richard JC, Clauzel G, Viti R (2004) Inheritance of floral abortion in apricot tree. Acta Horticulturae 663, 393-396
- Legave JM, Richard JC, Viti R (2006a) Inheritance of floral abortion in progenies in 'Stark Early Orange'. *Acta Horticulturae* **701**, 127-130
- Legave JM, Segura V, Fournier D, Costes E (2006b) The effect of genotype, location and their interaction on early growth and branching in apricot trees. *Journal of Horticultural Science & Biotechnology* 81, 189-198

- Lichou J, Audubert A, Jay M, Costes E (1995) Influence of floral fertility and pollination on fruit drop and productivity in apricot (*Prunus armeniaca* L.). *Acta Horticulturae* **384**, 333-337
- Luna V, Lorenzo E, Reinoso H, Tordable MC, Abdala G, Pharis RP, Bottini R (1990) Dormancy in peach (*Prunus persica* L.) flower buds. I. Floral morphogenesis and endogenous gibberellins at the end of the dormancy period. *Plant Physiology* **93**, 20-25
- Marcelle R (1984) The flowering process and its control. Acta Horticulturae 149, 65-69
- Marquat C, Vandamme M, Gendraud M, Petel G (1999) Dormancy in vegetative buds of peach: relation between carbohydrate absorption potentials and carbohydrate concentration in the bud during dormancy and its release. *Scientia Horticulturae* **79**, 151-162
- Martinez Tellez JJ, Monet R, Crossa-Raynaud P (1982) Contribution a une meilleure connaissance de la biologie florale et de la fécondation chez le pêcher. *Arboriculture Fruitière* **4**, 39-45
- Martínez-Gómez P, Dicenta F, Ruiz D, Egea J (2002) Flower bud abscission in apricot: Competition between vegetative and flower buds, and effects of early defoliation and high pre-blossom temperatures. *The Journal of Horticultural Science and Biotechnology* 77, 485-488
- Moing A, Lafarque B, Lespinasse JM, Gaudillere JP (1994) Non structural carbohydrates in flower buds and vegetative buds in prune trees. *Acta Horticulturae* **359**, 287-294
- Monet R, Bastard Y (1968) Morphologie végétale, morphogènes et croissance des ébauches chez le pêcher (*Prunus persica* L. Batsch). Centre Recherche Académie Science, Paris, pp 1845-1848
- Nuzzo V, Biasi R, Dichio B, Montanaro G, Xiloyannis C, Lanzieri A (1999) Influence of different seasonal light availability on flower bud quality in cv. Tirinthos (*Prunus armeniaca L*). Acta Horticulturae 488, 477-482
- Nyujto F, Benai Mrs B (1975) Preliminary report upon winter morphogenesis of flower buds by some apricot varieties. *Gyumolcstermesztes* 2, 15-21
- **Oliveira CM, Browning G** (1993) Gibberellin structure-activity effects on flower initiation in mature trees and on shoot growth in mature and juvenile *Prunus avium. Plant Growth Regulation* **13**, 55-63
- Petel G, Lafleuriel J, Dauphin G, Gendraud M (1992) Cytoplasmic pH and plasmalemma ATPase activity of parenchyma cells during release of dormancy of Jerusalem artichoke tubers. *Plant Physiology and Biochemistry* 30, 379-82
- Proebsting Jr. EL, Andrews PK (1982) Supercooling young developing fruit and floral buds in deciduous orchards. *HortScience* 17, 67-69
- **Quamme HA** (1978) Mechanism of supercooling in overwintering peach flower buds. *Journal of the American Society for Horticultural Science* **103**, 57-61
- Reinoso H, Luna V, Daurìa C, Pharis RP, Bottini R (2002) Dormancy in peach (*Prunus persica*) flower buds. VI. Effects of gibberellins and an acyclohexanedione (Trinexapac-ethyl) on bud morphogenesis in field experiments with orchard trees and on cuttings. *Canadian Journal of Botany* 80, 664-674
- Richardson EA, Seeley SD, Walker RD (1974) A model for estimating the completion of rest for Red Haven and Elberta peach. *HortScience* 9, 331-332
- **Rodrigo J** (2000) Spring frosts in deciduous fruit trees. Morphological damage and flower hardiness. *Scientia Horticulturae* **85**, 155-173
- Rodrigo J, Hormaza JJ, Herrero M (2000) Ovary starch reserves and flower development in apricot (*Prunus armeniaca*). *Physiologia Plantarum* 108, 35-41
- Rodrigo J, Herrero M (2002) Effects of pre-blossom temperatures on flower development and fruit set in apricot. *Scientia Horticulturae* **92**, 125-135
- Ruiz D, Egea J, Martínez-Gómez P (2005) Effect of shading and paclobutrazol during dormancy apricot (*Prunus armeniaca* L.) productivity. New Zealand Journal of Crop and Horticultural Science 33, 399-406
- Selli R, Montalti P, Baiesi G, Gambi M (1985) Cascola delle gemme a fiore su pesche, nettarine e percoche. Rivista Ortoflorofrutticoltura Italiana 47, 43-49
- Siller-Cepeda JH, Fuchigami LH, Chen THH (1992) Glutathione content in peach buds in relation to the development and release of rest. *Plant Cell Physiology* 33, 867-872
- Soutwick SM, Yeager JT (1995) Use of gibberellin formulations for improved fruit firmness and chemical thinning in 'Patterson' apricot. Acta Horticulturae 384, 425-430
- Szabò Z, Szalay L, Papp J (2002) Connection between the developmental stage and the cold hardiness of peach cultivars. *Acta Horticulturae* 592, 549-552
- Szalay L, Pedryc A, Szabò Z (1999) Dormancy and cold hardiness of flower buds of some Hungarian apricot varieties. Acta Horticulturae 488, 315-319
- Vachun Z (1981) Etude de quelques propriétés morphologiques du pollen d'abricotier, germination et croissance des tubes polliniques à basses températures. Acta Horticulturae 85, 387-417
- Vasudevan L, Wolf TK, Welbaum GG, Wisniewski ME (1998) Reductions in bud carbohydrates are associated with grapevine bud necrosis. *Vitis* 37, 189-190
- Viti R, Scalabrelli G (1988) Influenza delle condizioni climatiche invernali sulla sporogenesi in due cultivar di albicocco. *Frutticoltura* 6, 88-91
- Viti R, Monteleone P (1991) Observations on flower bud growth in some low yield varieties of apricot. Acta Horticolturae 293, 319-326

- Viti R, Monteleone P (1993) Etude et caractérisation des anomalies de développement des bourgeons à fleur de l'abricotier. Rapport EUR15009 FR (ISBN 92-826-2932-5) Programme de Recherche AGRIMED, Bruxelles, Luxemburg, pp 31-41
- Viti R, Monteleone P (1995) High temperature influence on the presence of flower bud anomalies in two apricot varieties characterized by different productivity. Acta Horticulturae 384, 283-289
- Viti R, Guerriero R, Monteleone P, Bartolini S, Minnocci A (1999) Fertility problems in cultivar 'Antonio Errani': stigma-pollen interaction. Acta Horticulturae 488, 385-389
- Viti R, Bartolini S, Guerriero R (2003) The influence of sampling from different canopy positions on the evaluation of flower bud anomalies and dormancy in apricot (*Prunus armeniaca* L.). *Fruits* 58, 117-126
- Viti R, Bartolini S, Guerriero R (2006) Apricot floral biology: the evolution of dormancy and the appearance of bud anomalies in several Italian genotypes. *Advances in Horticultural Science* **20**, 267-274
- Wada M, Cao Q, Kotoda N, Soejima J, Masuda T (2002) Apple has two orthologues of FLORICAULA/LEAFY involved in flowering. Plant Molecular

Biology 49, 567-577

- Wang SY, Jiao HJ, Faust M (1991) Changes in ascorbate, glutathione, and related enzymes activities during thidiazuron-induced bud break of apple. *Physiologia Plantarum* 82, 231-236
- Williams RR (1970) An analysis of fruit-set determinants in 1969. In: Williams RR,Wilson D (Eds) *Towards Regulated Cropping*, Grower Books, London, pp 11-22
- Xiloyannis C, Celano G, Dichio B, Nuzzo V (1999) Orchard management. Acta Horticulturae 488, 457-464
- Zanol G, Bartolini S (2003) Changes in intracellular pH in apricot buds during the winter season. *Advances in Horticultural Science* 17, 97-101
- Zanol GC, Bartolini S, Viti R (2004) Hereditariedade do caractere necessidade de frio e attividade de enzimas antioxidantes em gemas florais: o caso do damasqueiro. XVIIIth Congresso Brasileiro de Fruticultura, Florianopolis, Brasil, 22-26 November, pp 65-69
- Zhu LH, Borsboom O, Tromp J (1997) The effect of temperature on flowerbud formation in apple including some morphological aspects. *Scientia Horticulturae* 70, 1-8